SANI-LAV FRODUCTS

3-Person Wall Mount Stainless Steel Wash Station



Product Specifications

Constructed from welded #16 gauge type 304 stainless steel. The front, bottom and back are formed from a single sheet with a rolled rim on front and sides. Exposed surfaces have a blended uniform satin finish.

Outside Dimensions	60" x 20" x 18" High	
Inside Bowl Size	57" x 16-1/2" x 8" Deep	
Back Splash Height	10"	
Faucet Mounting Center	8"	
Faucet Mounting Holes	7/8" Dia.	
Drain Opening	2"	
Finish	Satin	
Strainer	1-1/2" Dia. Duo Basket Strainer	
Wall Mounting Bracket	1/4" Dia. Mounting Holes	

Includes

- (1) Wall mount wash station
- (2) Wall-mounting brackets
- (2) Support brackets
- (1) Strainer assembly with basket

Product Compliance

NSF/ANSI 2 Food Equipment



		SANI-LAV
		7
		J

Part:	Quantity:
-------	-----------

Project: _____

Contact:

Date: _____

Approval: _____

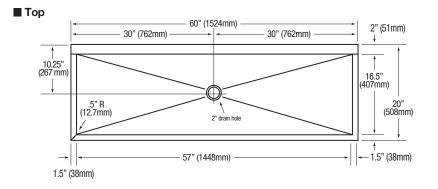
Notes:

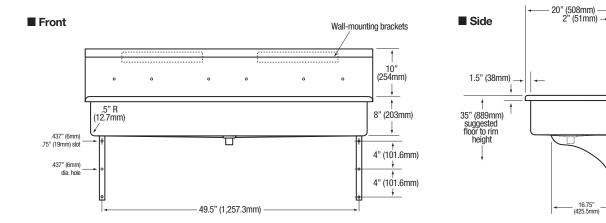


WARNING: Equipment that include faucets on this page may contain a chemical known to the State of California to cause cancer, birth defects or other reproductive harm.

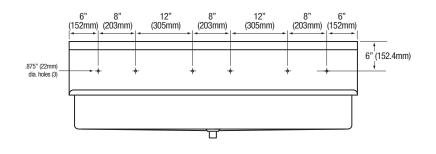
COLUMBIA PRODUCTS 800.626.2117 • columbiasinks.com • info@columbiasinks.com

3-Person Wall Mount Stainless Steel Wash Station Model 56W8

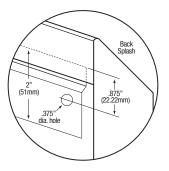




Hole Configurations



Wall Mounting Detail



COLUMBIA PRODUCTS 800.626.2117 • columbiasinks.com • info@columbiasinks.com

_45⁰

16.75" (425.5mm)

©2021 Columbia Products