SANI-LAV COLUMBIA PRODUCTS

Floor Mount Stainless Steel Scrub Sink

| Model |
|-------|
| 531F0 |

Product Specifications

Seamless welded construction of 14 gauge type 304 stainless steel with a 1-1/2" rolled rim on front and sides. Exposed surfaces have a uniformed satin finish.

| Outside Dimensions | 25" x 20" x 18-1/2" High |
|---------------------|------------------------------|
| Inside Bowl Size | 22" x 16-1/2" x 10-1/2" Deep |
| Back Splash Height | 8" |
| Spout Mounting Hole | 7/8" |
| Drain Opening | 3-1/2" |
| Finish | Satin |
| Strainer | Basket Type |

Includes

- (1) Floor mount sink
- (1) Leg assembly set
- (4) Washers and nuts for connecting sink to leg assembly set
- (1) Strainer assembly with basket

Product Compliance

NSF/ANSI 2 Food Equipment





| | | | , _ | |
|------------|------|------|-----|------|
| Project: _ | | | | |
| Contact: _ | | | | |
| Date: | | | | |
| Approval: | | | | |
| Notes: | | | | |
| | | | | |
| | | | | |
| | | | | |
| | | | | |

Ouantity:

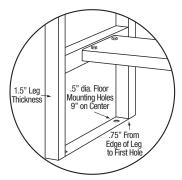
Part:



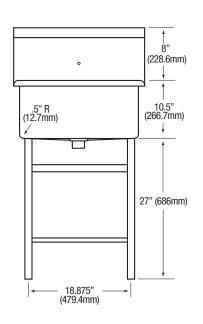
Floor Mount Stainless Steel Scrub Sink Model 531F0

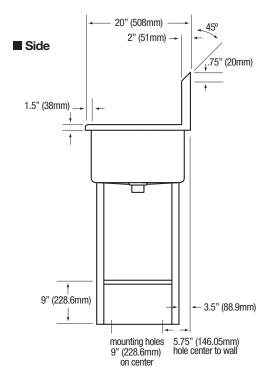
25"(635mm) 12.5" (137.5mm) 10.25" (260.35mm) (419.1mm) 20" (508mm) (508mm) 1.5" - 22" (558.5mm) 1.5" (38mm)

■ Floor Mounting Detail



■ Front





■ Hole Configuration

