1



# 2-Person Wall Mount Stainless Steel Wash Station Model 54WO



Columbia does not recommend use with harsh chemicals. **Product Compliance** NSF/ANSI 2 Food Equipment



# **COLUMBIA SPECIFICATIONS**

# WALL MOUNT WASH STATION

2

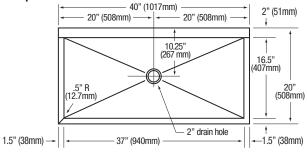
# **Parts List**

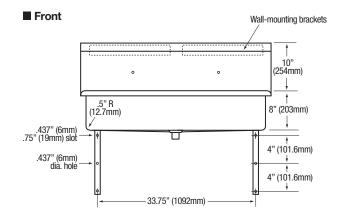
□ (1) Wall mount wash station

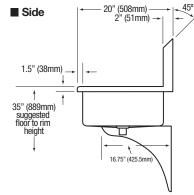
 $\square$  (2) Wall-mounting brackets

- (2) Support brackets
- $\hfill (4)$  Nuts and washers for mounting sink to support brackets
- $\Box$  (1) Strainer assembly with basket

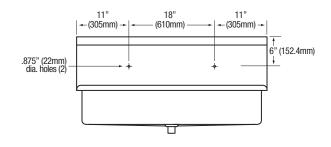
### 🔳 Тор



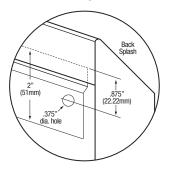




## Hole Configurations



### Wall Mounting Detail



COLUMBIA PRODUCTS

800.626.2117 • columbiasinks.com • info@columbiasinks.com

## **COLUMBIA SPECIFICATIONS**

# CARE AND MAINTENANCE

3

## **Care and Maintenance**

Regular cleaning will preserve the appearance and integrity of the surface. Stainless steel can easily be cleaned and kept stain-free using various methods.

#### **Recommendations:**

- Clean with an abrasive cleaner like, Bon-Ami or Zud weekly or bi-weekly. Always scrub in the direction of the grain or polish lines. Another option is to use Baking soda. Make sure to rinse well and dry. Illustration A
- Most soaps and detergents contain chlorides, we recommend rinsing the stainless-steel sink with hot water after use, to prevent corrosion. Illustration B
- · Regularly dry your sink to prevent water and surface rust marks. Illustration C
- · Do not leave salt in the sink or near a saltwater environment.
- Use a quality stainless steel cleaner and follow cleaner instructions. Wipe along the grain (NOT against). Illustration  $\mathsf{D}$

#### Things to Avoid:

- · Avoid harsh abrasive cleaners and corrosive chemicals.
- Avoid abrasive scouring pads, carbon steel brushes and steel wool for cleaning as iron particles left behind can lead to rust.
- $\cdot$  Avoid the use of oily rags or greasy cloths when wiping the surface. To avoid water spots, wipe dry after use.

#### **Additional Tips:**

- · Regularly drying your sink works wonders to prevent water and surface rust marks.
- · Wear rubber gloves when working with cleaners to protect your hands.
- Never mix cleaners. Some products react to create dangerous gases.
- There are thousands of blended or compound cleaners on the market. Users are advised to contact suppliers of solvents for information on their applications on stainless steel.
- · DO NOT USE SOLVENTS in closed spaces or while smoking.
- · Note: Columbia does not recommend use with harsh chemicals.



Illustration A



Illustration B



Illustration C



Illustration D